





50% OF DAIRY COWS SUFFER in the Netherlands

- Today in the Netherlands
- 30% wounded (skadade)
- 25% lame (halta)
- In a year
- 50% subclinical milkfever (subklinisk kalvningsförlamning)
- 50% bloody soles (sulblödningar)
- 30% mastitis

COWSIGNALS® CONCEPT



• See, hear, feel, smell (se, lyssna, känn, lukta)

- Big Little (%)
- UNO
- Waiting cow
- Risk animal, place, moment)

Look Think Act



What is your weak spot?

You need to take action!



The cow will pay you back in milk and longevity (livslängd)...











TAKE CARE OF COWS = TAKE CARE OF YOURSELF

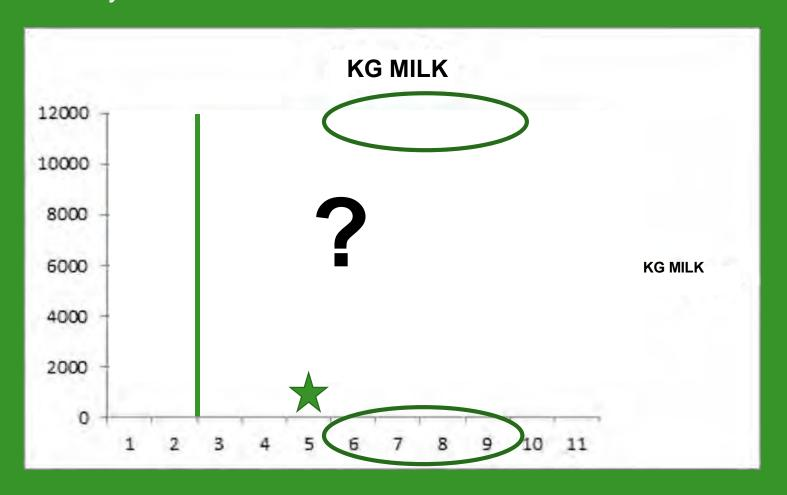
If you are good for the cow, the cow is good for you

Care = Money




WHAT IS THE MOST EFFICIENT LACTATION NUMBER FOR A DAIRY COW?

8.838 Dutch dairy cows with 100.000 liter of a total of 23.000









TWO MORE LACTATIONS 30% METHANE REDUCTION

- ✓ Half of youngstock (ungdjur) needed
- ✓ Youngstock ready at 23 months
- ✓ Feed efficiency (fodereffektivitet) is better in older cows











STRESS-FREE CALVING LINE

2 weeks before till 2 weeks after calving in one line






COWSIGNALS® CUDDLE BOX

Innovation Award Eurotier











COWSIGNALS® CUDDLE BOX

Innovation Award Eurotier








CALVING AGE

27 months



23 months





COWSIGNALS® CONCEPT WORKS:

3 OUT OF TOP 4 IN THE NETHERLANDS 2017

Top 10 farms in the Netherlands in 2016/2017 according to CRV

	Owner	Animals	Age	kg milk
1	Melkveebedrijf van Berkum, Elahuizen*	259	4,04	13.664
2	Mts Yj+Jg de Haan-de Vries, Hemrik*	90	4,09	13.463
3	P A M Wielens, Haaksbergen	23	3,11	11.971
4	Mts H+H+J van der Mark-Harmsma, Vee	123	4,07	12.604
5	Mts G J+A W Holmer-Hesselink, Laren	80	4,04	13.045
6	Mts P + M Bosscha, Bant**	62	4,02	12.552
7	VOF Jongsteins, Hoogblokland*	117	4,11	13.268
8	Landbouwbedrijf van Creij BV, Landh	189	4,05	12.037
9	J J M Nieuwenhuizen, Zevenhoven**	142	4,04	12.479
10	Mts Aj+Ra Groot Roessink-Wijnbergen	110	4,05	11.605



COWSIGNALS® CONCEPT WORKS:


TOP 3 IN 2019 SAND BEDS - HIGH LONGEVITY...

Barn design & advice in cooperation with Vetvice/CowSignals

Rollend Jaar Gemiddelde top 25 MPR-bedrijven van Nederland

Periode 1 september 2018 - 31 augustus 2019

naam naam	woonplaats	aantal koeien gem leeftijd	kg melk % vet	% etwit
1 Melkveebedrijf van Berkum	Elahuizen	275 4.07	14.843 3,77	3,53
2 Molkfeebedriuw van der Mark	Veenwouden	116 5.05	13.992 4,02	3,65
3 Mts Mooijman	Westerwytwerd	147 5.05	14.966 3,68	3,42
4 Mts P & M Bosscha	Bant	60 4.02	13.710 4,04	3,69







TAKE CARE OF COWS = TAKE CARE OF INCOME

If you are good for the cow, the cow is good for you

Invest in training and improve housing (inhysning)





HAPPY COWS,
HAPPY FARMERS,
HAPPY PLANET



HOW CAN WE HELP YOU TO REACH YOUR GOALS?

CowSignals® provides

- Inspiration
- Continuous education
- Motivation to change

